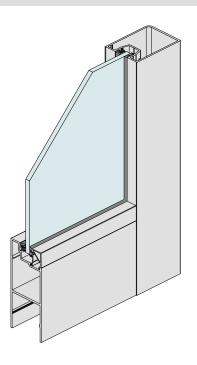
COMMERCIAL DOOR (SPIGOTED)





KEY FEATURES

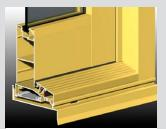
- Series 50 doors with 50mm thick stiles are significantly stronger than industry standard 44mm thick doors.
- 50mm thick doors are ideal for overheight doors.
- Series 50 doors have removable snap-on glazing beads on horizontals and wraparound stiles.
- Stile to rail joint is securely fixed with custom heavy duty spigot assembly.
- Horizontal rails can be fitted with square or splayed beads.
- When configured as sliding panels, heavy duty bottom rolling running gear or alternative Centor E3 top-hung rollers deliver smooth reliable operation.
- 19mm high glazing beads ensures safe and secure fit for glass.
- Can be security glazed with captive external glazing wedge.
- Midrail options 50mm, 115mm, 125mm and 200mm deep.
- · Rebated French meeting stiles option available.
- For double glazing or thick glass go to Series 52 door.



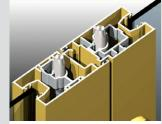
Series 50 doors are approximately 70% stronger than conventional 44mm aluminium doors.



The sliding door detail shown above is ideal for high-end residential or commercial applications where you want a low flat sill that will keep water out.



A variety of thresholds to suit different applications.



Custom true hinge door French meeting stiles designed to improve water resistance. Stainless steel multi-point lock tips and custom bolt guides complete the package.

GENERAL

Max Panel Height* H/S 3000mm

Max Panel Width* H/I200mm S/2500mm

Max Glass Thickness

ENERGY

UW Range 4.3-6.0

SHGC Range 0.26-0.60

WEATHER

Weather performance of this system will depend upon selected framing, configuration and sill. For more information contact AWS.

ACOUSTICS

This product has not been acoustics tested.



